HOTPOINT

HDA3400FAA/BB/WW - Hotpoint Built-In Dishwasher

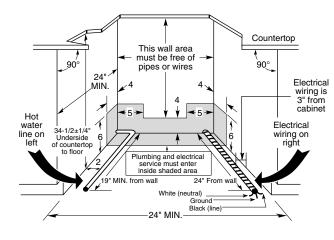
Dishwasher Dimensions (in inches)

23-3/8* 24 23-3/8* 24-3/4 24-3/4 21-1/2* *Add 1/4" for rear insulation 3-1/4 (Adjustable)

Electrical Rating

Voltage AC12	20
Hertz	60
Total connected load amperage8	.6
Calrod® heater watts50	00
For use on adequately wired 120-volt, 15-amp	
circuit having 2-wire service with a separate	
ground wire. This appliance must be grounded	
for safe operation.	

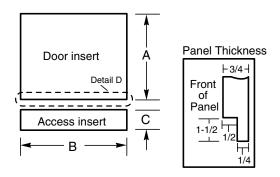
Installation Information (in inches)



Note: Dishwasher must not be installed more than 10' from sink for proper drainage. All plumbing and electrical work must be in accordance with local codes. Dishwasher includes drain hose and leveling legs.

Installation Information: Before installing, consult installation instructions packed with product for current dimensional data.

Wood Insert Cut-Out Dimensions (in inches)



				Panel
Models/Kits	Α	В	С	Thickness
GPF325 Kit	18-7/8"	23-9/16"	3-11/16"	1/4"
			4-1/4" to	
GPF375 Kit	18-15/16"	23-5/8"*	3-3/4"**	3/4"

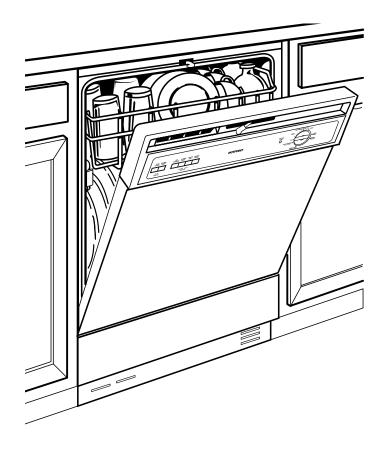
^{*}Bottom of panel must be notched 1-1/2" x 1/2" to clear access panel. (See illustration above)



^{**}Adjustment required to match adjcent cabinets fronts due to leveling leg adjustment, 4" nominal.

HOTPOINT

HDA3400FAA/BB/WW - Hotpoint Built-In Dishwasher



Features and Benefits

- Power Wash II System with Self-Cleaning Filter
- 6 Cycle / 27 Options
- Cycles: Pots & Pans, Normal Wash, Water Saver and Plate Warmer
- Hi-Temp Wash
- Delay Start
- Heated Dry On/Off
- Hot Prewash Option
- 3 Wash Levels
- Deluxe Upper Rack
- Deluxe Flat Lower Rack
- Deluxe Silverware Basket
- Rinse Aid Dispenser
- Trimless Appearance
- QuietPower[™] Motor
- Deluxe Sound Insulation Package
- Model HDA3400FWW White on white
- Model HDA3400FBB Black on black
- Model HDA3400FAA Almond on almond